
Are the SDGs steering the textual content of departmental policies?

Quantitative empirical evidence from mainstreaming the 2030 Agenda in the European Union and its Member States

Spinazzola, Matteo; Biermann, Frank; Hickmann, Thomas.

matteo.spinazzola@gmail.com



20 July 2021 - Evidence for Action
Aligning the Climate and SDG Agenda





Presentation Outline

Introduction

Theory, Materials & Methods

Results

Conclusions

Discussion

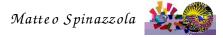


Results - Assesing mainstreaming (cross sectional analysis)

Results - Assessing the change of policy contents (longitudinal analyses)

Institutional Settings	Before 2015	After 2015	n. Departments	p. Value		
Belgium						
SD, A2030&SDGs Pervasiveness (%)	75.0	100.0	8	NA		
SD, 2030A&SDGs Saliency	6.1	10.1	7	p > 0.5		
A2030&SDGs Alignment	51.1	62.9	8	p > 0.5		
European Union						
SD, A2030&SDGs Pervasiveness (%)	75.0	84.4	32	NA		
SD, 2030A&SDGs Saliency	3.8	2.6	23	p > 0.5		
A2030&SDGs Alignment	98.8	97.7	31	p > 0.5		
France						
SD, A2030&SDGs Pervasiveness (%)	100.0	100.0	9	NA		
SD, 2030A&SDGs Saliency	63.3	76.1	8	p > 0.5		
A2030&SDGs Alignment	98.8	99.4	9	p > 0.5		
Ireland						
SD, A2030&SDGs Pervasiveness (%)	41.7	66.7	12	NA		
SD, 2030A&SDGs Saliency	0.2	3.4	6	p > 0.5		
A2030&SDGs Alignment	171.0	153.9	8	p > 0.5		
Luxembourg						
SD, A2030&SDGs Pervasiveness (%)	95.5	90.9	22	NA		
SD, 2030A&SDGs Saliency	6.5	9.7	17	p < 0.5		
A2030&SDGs Alignment	50.0	55.7	21	p < 0.5		
United Kingdom						
SD, A2030&SDGs Pervasiveness (%)	88.2	100.0	17	NA		
SD, 2030A&SDGs Saliency	5.1	8.7	15	p < 0.5		
A2030&SDGs Alignment	56.1	96.3	16	p < 0.5		





Conclusions







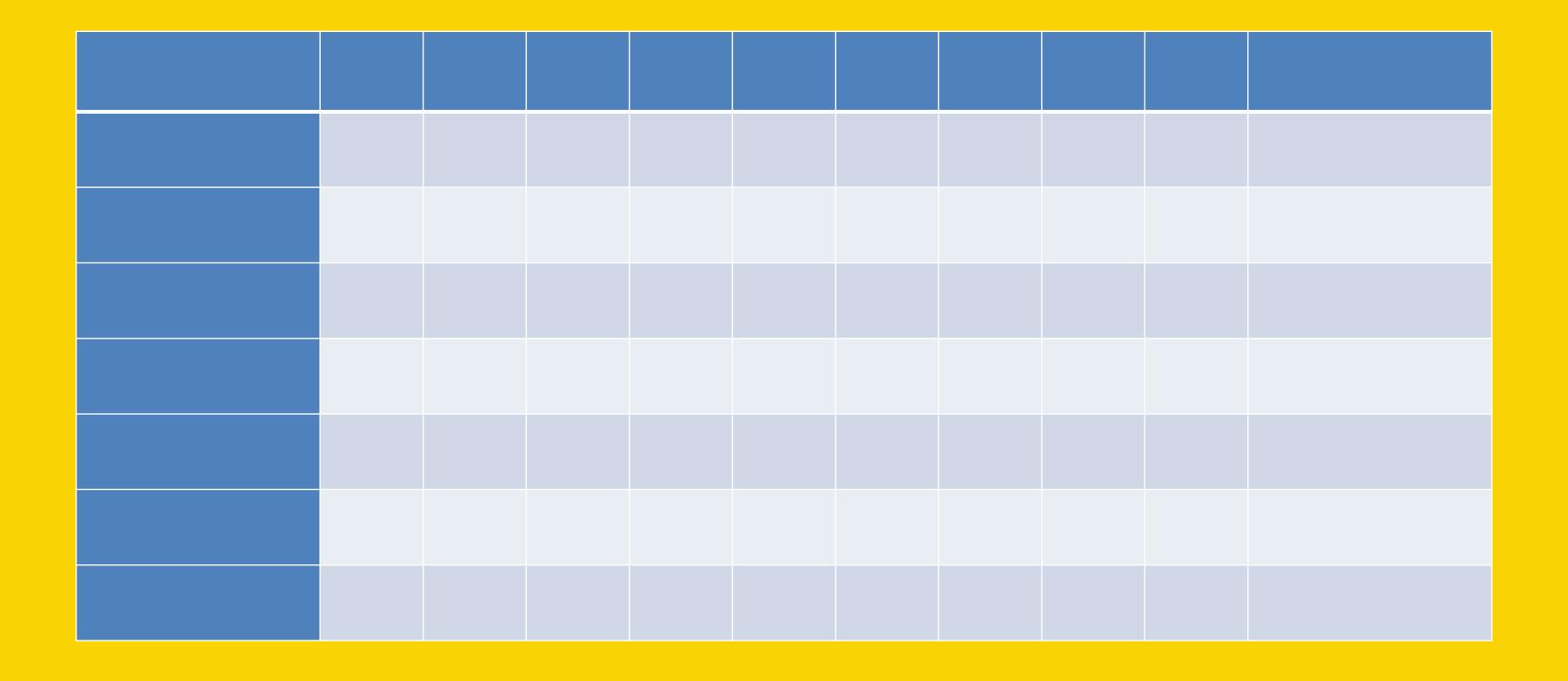
Any questions?

Thank you for your


attention

Annex A - List of keywords (sample)

Annex B - Dataset



Annex C - Top eight departments by Agenda&SDGs saliency



Annex D - SDGs alignment normalized by setting



